

LIC	<b>LIOH ELECTROLYSIS, AN INTRODUCTION</b>										
Related R&D Project(s) or applicable:	Related R&D Domains or Expertise field:			Working period covered: Q2 2006 – Q1 2008							
H2 Chemical Storage		Industrial Merchant / H2 Energy			Q1 2000 Q1 2000						
Validated by											
Project Manager Group Ma (if applicable)		nager(s)	Program Director(s)		Scientific Direction or Team Expert						
T. Laude (12/2007)			2007)		B. Jurcik (12/2007)						
Approved for Distribution by Benjamin Jurcik (24/04/2008)											
DIFFUSION LIST											
In addition to R&D restricted diffusion, are there additional Confidentiality Restrictions due to a third party											
contract, a pending pater											
Steering Committee Members (if applicable) or R Domain or Expertise Field people (Full)			Additional nor	Entities Representatives stract)							
Function / Entity	Names		Function / Entity		Names						
R&D Group Manager(s):	Thomas Laude, Chris	tophe Claeys	AXANE Eric Claude, Patrick Touvard		aude, Patrick Sanglan, Frederic d						
R&D Program Director(s):	Francoise Barbier		AL Ingeniere	Aurelier	n Leon						
R&D Management team:	(Abstract)Martha Heitzmann, Philippe Queille, Jean Yves Thonnelier, Marc Till		ALJ JAG	Francoi	rancois Jackow, Yasuo Sato, Jean- rancois Lecouffe,Ikuo Hirase, Shinji ⁄liyosh, (Full)Megumi Eto						
R&D Scientific Direction:	Benjamin Jurcik		Head office		c Barth, Gregory Olocco, Laurent						
R&D Project Team:	Aude Cuni		DTA	Thomas Charbonneau,Gerard Marc Alain Ravex							
Sponsor(s):											
Owner(s):											
SIS representative(s):											
DPI representative(s):	(Abstract) De Cuenca										
ALL	Circulation										
Real database	СТІ	СТІ									
DRTC	(Abstract) Rob Benes Coignet, Robert Gagli Pranda, Diana Stefan Tessier ,Tony Thampa Tracey Jacksier, Pasc	ano, Pavol escu, Pascal an,									
CRCD	(Abstract)Raphaelle Ir Jallais, Mathieu Lefeb Lockwood,Serge More Renault	vre, Frederick									

# Abstract

Hydrogen can be supplied by lithium hydride hydrolysis: LiH + H2O => LiOH + H2. This is a hydrogen supply solution that could be applied for existing Industrial Merchant customers as well as for fuel-cell customers. LiH powder enables high storage density, low cost distribution, low cost storage, and highpower supply.

For cost competitiveness and to conserve Li metal, recycling LiOH to LiH is necessary. We proposed that this could be done in two steps, electrolysis to metal Li, and then hydrogenation. However LiOH electrolysis was not reported in previous art. This was identified as a key technical hurdle to be overcome for the viability of this process.

On the other hand, the electrolysis of NaOH to Na is known as the "Castner-Tiegel" process, and is a similar process. This process was the industrial production method for sodium metal until 1930.

We have demonstrated that a Castner-Tiegel type process can be applied for LiOH electrolysis (experimental campaign by T. Kobayashi at Tohoku university). The melting temperature of LiOH being notably higher than that of NaOH, it is preferable to use an eutectic melt such as LiOH-LiCl. Here, we discuss important parameters of the LiOH electrolyser, such as cell design and material selection.

Key words: hydrogen, chemical storage, LiH, LiOH, electrolyzer



# **R&D** Report

# **Table of contents**

Scope	4
1. Castner type NaOH electrolysis	4
3. LiOH electrolysis	6
4. Electrolyser efficiency optimisation	7
5. Electrolyser engineering considerations	8
6. State of our research	10
Bibliography	11



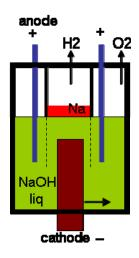
### SCOPE

This report describes the main technical aspects of LiOH electrolysis, which is a key step for hydrogen supply by the LiH-LiOH cycle.

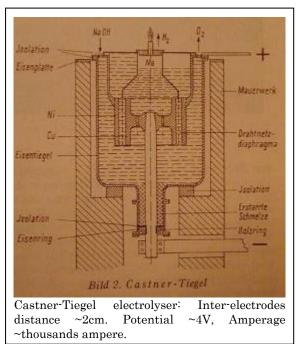
It was written in the framework of the hydrogen chemical storage project, mostly as an introduction to an experimental campaign led by T. Kobayashi at Tohoku university (see corresponding report).

# 1. CASTNER TYPE NAOH ELECTROLYSIS

The electrolysis of LiOH is not reported experimentally. However, the electrolysis of sodium hydroxide NaOH by "Castner-Tiegel" process is known. It was the industrial production method for sodium metal until 1930.



With Castner-Tiegel method, electrolysis is performed (0 to 20C) above the NaOH melting temperature (318C). Molten salt enables high ionic conduction.



Metal sodium migrates to the top of the melt, and is separated from anode O2. Cathode is kept under sodium metal level to avoid short-circuits. Electrodes are separated by a dense iron net. Na is extracted from top, using a spoon with holes (continuous extraction through an hollow cathode is also possible). Production is continuous (continuous NaOH feeding). Away from electrodes, NaOH is kept unmelted, for sealing and thermal insulation.



The primary reactions are expected as (double ionic migration):

- Anode: NaOH -> Na+ + e + 1/2 H<sub>2</sub>Ogas + 1/4O<sub>2</sub>
- Cathode: NaOH + e -> OH- + Na

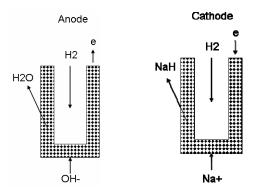
Hence global: NaOH -> Na | 1/2 H<sub>2</sub>Ogas + 1/4O<sub>2</sub>

However practically, global reaction is reported as NaOH -> Na + 1/2 H<sub>2</sub> |  $1/2O_2$ 

This is usually explained by the migration of H2O to cathode and additional reaction at cathode:  $H2O + Na \rightarrow NaOH + 1/2H2$ 

However it is surprising that no H2O is reported at the anode, considering the high temperature. We believe the reaction could also be explained differently, for instance by the formation and migration of Na2O (Na2O is soluble in NaOH):

- Anode: 2NaOH -> 2e + Na2O + 1/2O<sub>2</sub> + 2H+
- Cathode: Na2O + H+ + e  $\rightarrow$  Na + NaOH , and H+ + e  $\rightarrow$  1/2H2



It is also possible to input H2 at anode and change reaction to (Millenium-Air Products patent [3.1.5]):

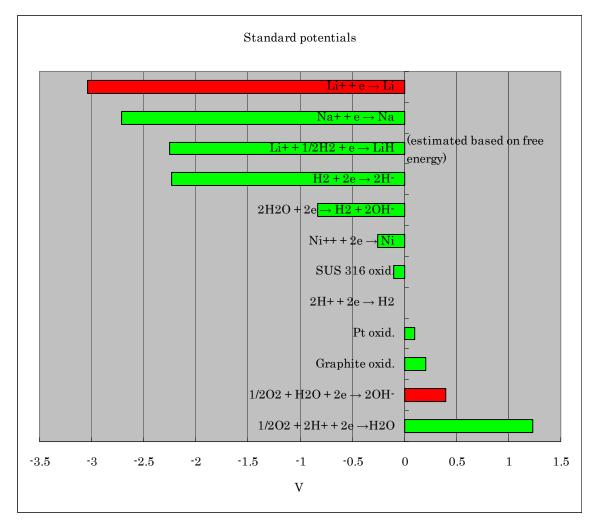
Anode: NaOH + H2  $\rightarrow$  Na+ + e + H<sub>2</sub>Ogas

This is beneficial because part of the electrical input is replaced by H2 input and it reduces anode electrochemical corrosion.

However, we believe this is not practical because gas input on electrolyser is traditionally not efficient (3 phase reaction) (H2 price competitiveness to electricity must also be considered).



# **3. LIOH ELECTROLYSIS**



Standard potential for reduction (mainly from [2.1]). In red: main potentials for LiOH electrolysis, which difference is 3.44V. (For real activation potential, temperature should considered and potential for LiOH ionic separation should be added.)

LiOH is very similar to NaOH, and hence can follow a Castner-Tiegel type process. Lithium reactions involved are expected to be similar to those of sodium. The electrolyser activation potential is slightly higher for lithium (over 3.4V).

LiOH melting point is notably higher than that of NaOH (450C compared to 318C). This is an engineering difficulty, especially with the consideration that molten LiOH is highly corrosive.

For this reason, it is preferable to electrolyse LiOH at a lower temperature using an eutectic mix, such as:

- LiI(55%)-LiOH(45%) -> melts at 180C

Communication to parties that are not a member of the R&D Air Liquide Group is strictly prohibited



## LiCl(37%)-LiOH(63%) -> melts at 262C

	Li+ + e -> Li			(second step) Li + 1/2H2-> LiH				
	molecule	Li+	Li		molecule	Li	H2	LiH
cathode	coef	1.0	1.0		coef	1.0	0.5	1.0
	mg/min	4.32	4.32		mg/min	4.32	0.63	4.95
	ml/min				ml/min		7.00	
	OH> 1/2H2Ogas + 1/4O2 + e			(optional) OH- + 1/2H2 -> H2Ogas + e				
	molecule	OH-	H2O	02	molecule	OH-	H2	H2O
anode	coef	1.0	0.5	0.25	coef	1.0	0.5	1.0
	mg/min	10.59	5.61	4.98	mg/min	10.59	0.63	11.21
	ml/min		7.00	3.50	ml/min		7.00	14.00

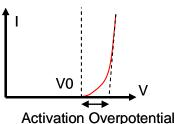
Ideal reaction rates per 1 Ampere.

### 4. ELECTROLYSER EFFICIENCY OPTIMISATION

Molten salt electrolysis is usually energy efficient because the reactions are endothermic in nature. However, there are various types of heat losses and consequently electrolysis efficiency typically ranges between 40% and 80%.

First, in a Castner type process, there may be heat loss through side-reactions (possibly Li + H2O > 1/2H2 + LiOH with water migration between electrodes, see part 1.). This would reduce efficiency by a factor two. To avoid this, we consider using an ionic membrane, and hence stop any non-ionic flow.

Another type of heat loss comes from reactants displacement for electrolysis, and result in overpotentials on top of activation/open circuit potential. For molten salt eletrolysis of LiOH, the main overpotential are expected as:



- overpotential for joule heating loss by current flow in the melt: (d/o) I, where d is the inter-electrode distance and σ is ionic conductivity.
- overpotential for ionic barrier crossing on electrodes
- (if H2 input) overpotential for H2 adsorption on electrode (typically as high as 1V).

Activation potential does not depend on the electrolyser apparatus design or operation, but the overpotentials do. To optimize electrolysis efficiency, we can say that:

- There is a trade off between short Inter-Electrode distance (to reduce to current flow losses) and chemical separation between electrodes. A metal grid or an ionic membrane separation enables better trade off.
- There is a trade off for the operating current. High current improve reactor throughput and imply lower capital cost, but energy efficiency degrades as 1/V(I) [energy input is I.V(I), but useful output is proportional to I]. Also, high current reduce air contamination on the cell, as it increases reaction rate at constant air leaking rate.
- Increasing the effective electrode surface is favorable (it reduces the ionic barriers on electrodes, helps ionic flow, and increase electrode durability).

In addition, if the internal heat production inside reactor cannot balance external heat loss (imperfect thermal insulation of the reactor) and heat absorbed by the reaction, it is necessary to heat the reactor. In that case, there is an additional heat loss due to this heating. However it is probable that external heating is unnecessary at very high currents (industrial case).

# 5. ELECTROLYSER ENGINEERING CONSIDERATIONS

# Material for the tank

Molten LiOH causes severe alkali corrosion. Only some metals, especially Nickel, are suitable (Ni plating is not acceptable). Stainless steel may be acceptable too. (Ceramics are unfavorable for alkaline corrosion, and plastics have poor thermal resistance.).

Also, it is favorable to limit melting of LiOH to reaction zone, protecting the apparatus with a solid LiOH crust.

# Material for electrodes

As can be seen from the electrochemical potential figure (p.6), the anode reaction: OH- -> e + 1/2 H<sub>2</sub>Ogas + 1/4O<sub>2</sub> has an oxidation potential higher than any metal (Ni, Pt or graphite,..). Hence the anode suffers electrochemical corrosion.



Possible solutions include:

- Using a sacrificial Ni like anode (Ni(OH)2 will probably sink below the anode).
- Using a sacrificial graphite electrode (outgasing CO2). However, the mechanical resistance of graphite in the melt is problematic
- Input H2 on the anode. (discussed in part 1.)

Cathode material does not suffer electrochemical corrosion. A nickel or copper electrode is acceptable.

# Reactor sealings

Sealing is needed because Li metal burns in air, and because melted LiOH readily absorbs CO2. However, this requirement is mild on industrial type apparatus as production rate may be far higher than leaking rate.

Sealing material may be:

- Solidified LiOH
- A metal such as Copper which offers good ductility, and enough thermal and corrosion resistance. However, this can not be used where electrical insulation is needed.
- Teflon, if used below 250C.
- Ceramic or glass, if limited sealing is acceptable

### Other design considerations

- It is favorable to limit LiOH melting to a controlled reaction zone (better sealing, lower corrosion, better thermal insulation,...). This is possible on industrial Catsner-Tiegel apparatus thanks to high current heating the melt.
- In order to initiate the melting of LiOH at the beginning of electrolysis, it is possible to add water in the hydroxide. Water is electrolysed preferentially, releasing heat for LiOH melting.
- Some heat can be transferred between gas lines in and out (if there are), to reduce heat loss from gas flow.



### 6. STATE OF OUR RESEARCH

Today, LiOH electrolysis to Li metal has been proved feasible with LiOH-LiCl eutectic mix (see corresponding report).

Next step is to improve experimental knowledge. In particular, we need to:

- Analyze gas output on electrode in order to distinguish different reactions on electrodes.
- Check if an ionic membrane can suppress H2 output on cathode (shift reaction) by stopping the non-ionic flow (and hence increase efficiency).
- Optimize energy efficiency

When this is done, it will be possible to design an industrial level prototype for continuous operations.



# **R&D** Report

# **BIBLIOGRAPHY**

### 1. AL internal reports related to hydrogen chemical storage

- 1. LiOH electrolysis: experimental campaign at Tohoku university, T. Kobayashi, ALL (2008 in progress)
- 2. LiOH electrolysis: an introduction, T.Laude, ALL (present report)
- 3. H2 supply cost analysis for industrial merchant market: comparison of chemical and high pressure solutions, T. Laude (2008 in progress)
- 4. What market for hydrogen chemical storage?, T.Laude, ALL R0408 (2008)
- 5. Hydrogen supply by LiH, hydrolysis and LiOH recycle, T. Laude, ALL R2407 (2007)
- 6. Hydrogen supply by aluminium hydrolysis, T. Laude, ALL R2007 (2007)
- Hydrogen supply and energy storage through the reaction of light hydrides: Technical assessment, T. Laude, May 25th 2006, ALL R1106 (2006)
- 8. Technical and economical evaluation of the various chemical hydrides available for hydrogen storage, Nesshy project deliverable, Avril 2006, A. Cuni Air Liquide RR 2006-48
- 9. Generation of hydrogen through the hydrolysis of NaBH4: Technical state of the art, A. Cuni, 06/04/2006 RR 2006-47
- 10. Rapport de stage B. Orsal NT 233-2004 (production cost of NaBH4)
- 11. NaBH4 technico-economical assessment (logistic & system cost), K. Barral 2004/10/19 ref 238-2004
- 12. NaBH4 stability assessments-intermediate report, K Barral, S. Moreau, P. Renault, 2004/04/11 085/2004

### 2. Data sources

- 1. Handbook of Chemistry and Physics
- 2. Merks index
- 3. webelements.com
- 4. NIST, webbook.nist.gov
- 5. www.wikipedia.org

### 3. Identified intellectual property

### 3.1 Production of Li, Na and their hydrides by electrolysis

- 1. Method of producing lithium (1967), US3344049 A, (one example of LiCl electrolysis)
- 2. Electrolytic production of lithium metal, K Sintim-Damoa et al. (1984) US4,455,202 (Electrolysis Li2O with LiF)
- 3. Electrolytic method for the production of lithium using a lithium-amalgan electrode, JF Cooper et al. (1979) US 4,156,635 (aqueous LiOH electrolysis with mercury)
- 4. Method for electrochemically producing an alkali metal from an aqueous solution (2002) BASF US6770187 B1 (Claims one type of aqueous electrolysis of LiOH)
- 5. Hydrogen assisted electrolysis processes (2003) Millenium cell & Air products, WO2003078696 A1 (Claims electrolysis of NaOH in presence of hydrogen at the anode)
- 6. Processes for separating metals from metal salts (2005) Millenium cell (Claims electrolysis of metal borates)

### 3.2 Production of Li, Na and their hydrides by thermo-reduction

- 1. Production of lithium hydride (1944) metal hydrides inc US2408748 A (Claims reduction of several lithium compounds to Li with silicon, and then hydrogenation to LiH. There is also a mention to hydrogen feeding during electrolysis.)
- 2. System for extracting sodium metal from sodium hydroxide with methane as a reductor (1999) Powerball industry inc, US6221310 B1 (Claims system for reduction of NaOH to Na by methane)

### 4. Scientific literature

### 4.1 Chemical storage generalities

- 1. Hydrogen gets onboard, RSC chemistry world march 2006, M. Gutowski, T. Autrey
- 2. Filling up with hydrogen, C&EN august 22 2005, M. Jacoby
- 3. An overview of chemical hydrides, B. D. James, Directed technologies inc. ORNL hydrogen storage workshop may 7-8 2003
- 4. Hydrogen storage and delivery by reversible hydrogenation of liquid-phase hydrogen carriers, A.C.

Communication to parties that are not a member of the R&D Air Liquide Group is strictly prohibited



Cooper et al., Corporate Science and Technology center and advanced materials division Air Products and Chemicals inc

5. Bottling the hydrogen genie, F.E. Pinkerton and B.G. Wicke, the industrial physicist

### 4.2 Lithium production and market

- 1. Toward new technologies for the production of lithium, G.J. Kipouros and D.R. Sadoway, JOM May 1998 (include one mention to LiOH electrolysis)
- 2. The lithium industry: its recent evolution and future prospects, A. Ebensperger et al., Ressources Policy 30 (2005) 218-231
- 3. Lithium, J.A. Ober, US geological survey, mineral commodity summaries, January 2006
- 4. Lithium, J.A. Ober, US geological survey, mineral yearbook, 2004
- 5. Lithium yearend average lithium price, J.A. Ober, US geological survey, 1999
- 6. New lithium hydroxide source hits market, Lube report, L. Tocci, Nov. 30 2005 www.imakenews.com/lng/e article000494041.cfm?x=b11,0,w
- 7. Contribution to the lithium recovery from brine, AH Hamzaoui et al., Desalination 158 (2003) 221 224

#### 4.3 Lithium security

1. Fiche toxicologique 183, CDU lithium et composes mineraux, Institut national de recherché et de securite

### 4.4 Electrolytic reactions in the Li-O-H system

- 1. Electrochemical reduction of uranium oxides in Li2O-LiCl molten salt, JM Mok et al., p 355, Korea atomic energy research institute
- 2. LiH to Li by electrolysis <u>www.chemguide.co.uk/inorganic/group1/compounds.html</u>, J. Clark 2005
- 3. Carbon dioxide control: lithium hydroxide, E. Atwater (1996), oregonstate.edu/~atwaterj/lioh.html

### 4.5 Other Reactions in the Li-O-H system

- A literature review of reactions and kinetics of lithium hydride hydrolysis, C. Haertling, R.J Hanrahan, R. Smith, Journal of nuclear materials 349 (2006) 195-233
- 2. Structural evolution of LiOH: evidence of a solid-solid transformation toward Li2O close to the melting temperature, J. Kiat et al., Sol State comm. 108, 4, 241-245, 1998
- 3. Kinetic measurement and prediction of the hydrogen outgassing from the polycrystalline LiH/LiOH system, LN Dinh et al., march 24 2005, UCRL-proc-210786
- Catalytic and inhibiting effects of lithium peroxide and hydroxide on chlorate decomposition, J. Cannon and Y. Zhang, Ind. Eng. Chem. Res. 1995, 34, 3146-3148 (indicates LiOH.H2O dehydration at 150C by TGA analysis)

#### 4.6 Safe hydrogen LLC publications (LiH-LiOH cycle with organic slurry and carbon reduction regeneration)

- 1. Could slurry be an answer to hydrogen infrastructure challenge?, Diesel Progress north American edition Nov. 2003, B. Siuru (Safe hydrogen LLC)
- 2. Hydrogen transmission/storage with a metal hydride-organic slurry and advanced chemical hydride/hydrogen for PEMFC vehicules, proceed. of the 2000 US DOE hydrogen program review, A. McClaine, R.W. Breault, C. Larsen, R. Konduri, J. Rolfe, F. Becker, G. Miskolcsy, Thermo technologies a thermo electron company (ex Thermo Power Corporation?)
- 3. Technical assessment and analysis of hydrogen R&D projects, Proceedings of the 1999 US DOE hydrogen program review, E.G. Skolnik, J.P. Dipietro, and Z.U.Haq, Energetics incorporated
- 4. Hydrogen transmission/storage with a metal hydride/organic slurry, proceed. of the 1998 US DOE hydrogen program review, R.W. Breault, J. Rolfe, and A. McClaine, Thermo Power Corporation

#### 4.9 Sodium

- 1. Low-cost off board regeneration of sodium borohydride, DOE hydrogen program, FY 2004 progress report III.B.1, Y. Wu, M. T. Kelly, J. V. Ortega, Millenium cell inc.
- 2. Process for the regeneration of sodium borate to sodium borohydride for use as a hydrogen storage source, Y. Wu, Millenium cell inc., May 24 2005
- 3. Sodium its manufacture properties and uses, Marshall Sittig 1956, Reinhold